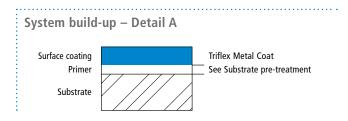
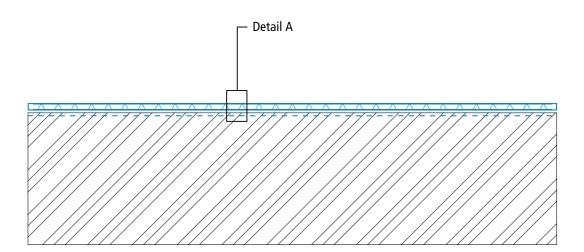


System drawings

Surface

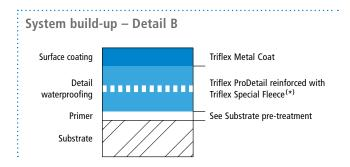


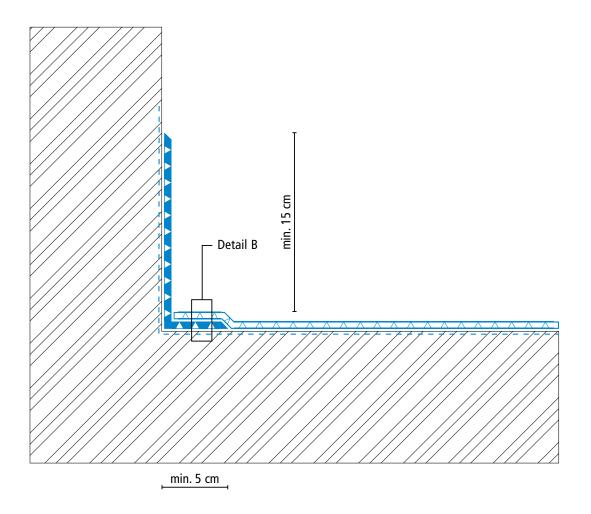




System drawings

Wall junction



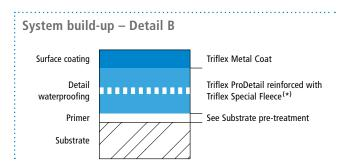


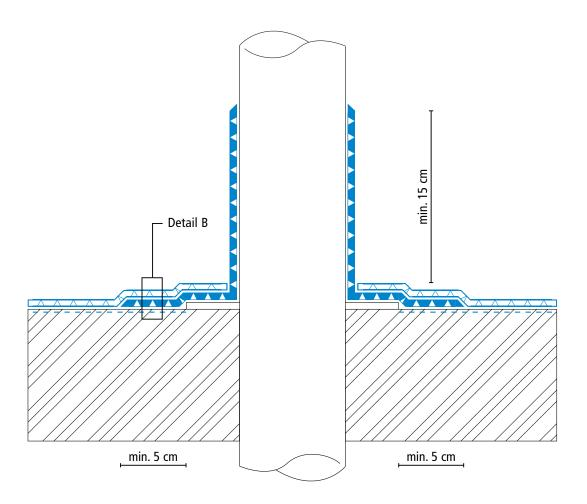
^(*) Triflex Special Fleece or Triflex Special Fleece PF Height differences where the fleece overlaps are exaggerated.



System drawings

Penetration






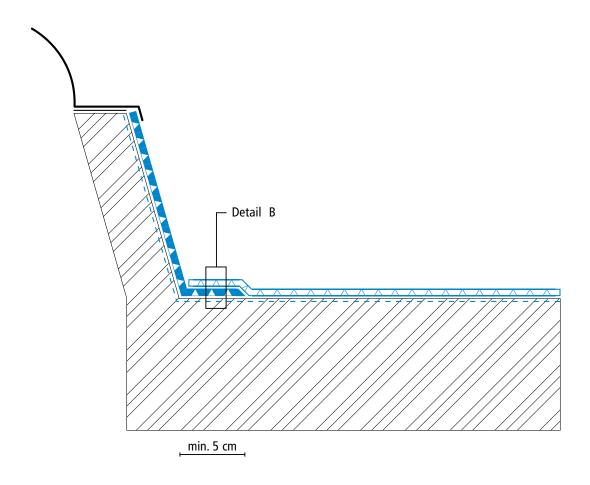
^(*) Triflex Special Fleece or Triflex Special Fleece PF Height differences where the fleece overlaps are exaggerated.

X

System drawings

Skylight dome



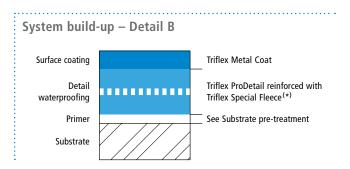


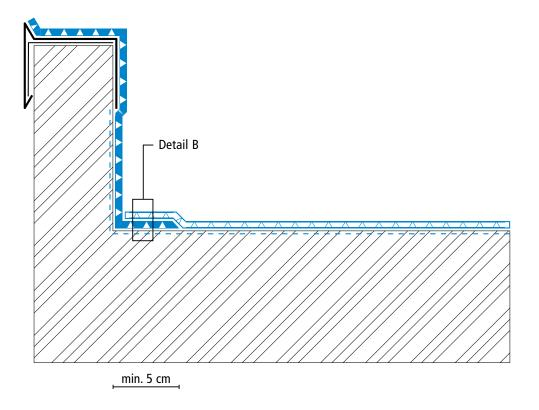
^(*) Triflex Special Fleece or Triflex Special Fleece PF Height differences where the fleece overlaps are exaggerated.

X

System drawings

Roof parapet edge finishing



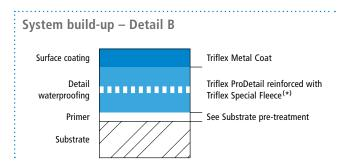


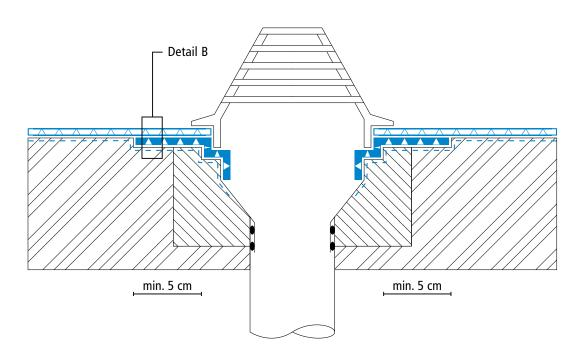
^(*) Triflex Special Fleece or Triflex Special Fleece PF Height differences where the fleece overlaps are exaggerated.

X

System drawings

Gully



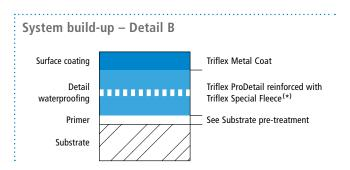


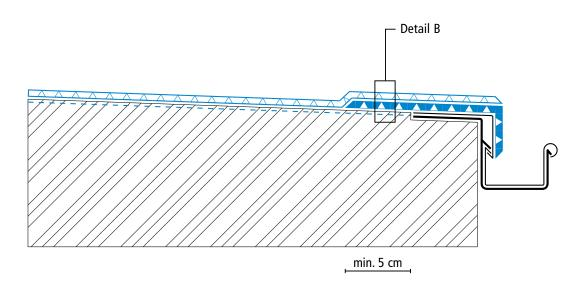
(*) Triflex Special Fleece or Triflex Special Fleece PF Height differences where the fleece overlaps are exaggerated.



System drawings

Edge finishing with bracket-mounted gutter



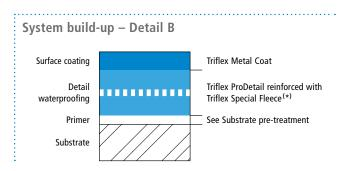


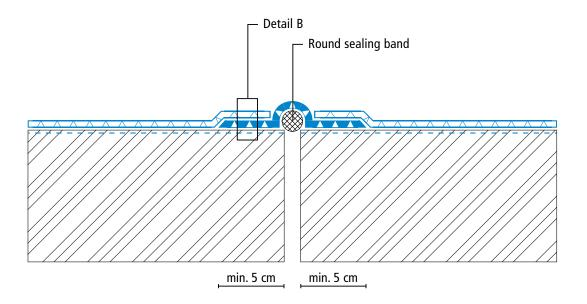
 $^{(\}star)$ Triflex Special Fleece or Triflex Special Fleece PF Height differences where the fleece overlaps are exaggerated.



System drawings

Expansion joint





^(*) Triflex Special Fleece or Triflex Special Fleece PF Height differences where the fleece overlaps are exaggerated.